Q4 & FY 2021 Investor Presentation February 16, 2022



Forward-Looking Statements. Our presentation today, including the slides contained herein, contains "forward-looking statements" within the meaning of the Private Securities Litigation Reform Act of 1995. These statements are not historical facts or guarantees of future performance and are based on management's assumptions and expectations, which are inherently subject to difficult to predict uncertainties, risks and changes in circumstances. The use of words such as "intends," "expects," "may," "believes," "should," "seeks," "intends," "plans," "potential," "will," "projects," "estimates," "anticipates," or similar expressions generally identify forward-looking statements. However, these words are not the exclusive means of identifying such statements, and any statements that refer to expectations, beliefs, plans, predictions, projections, forecasts, objectives, assumptions, models, illustrations, profiles or other characterizations of future events or circumstances are forward-looking statements, including without limitation statements relating to future revenues, expenses, margins, performance, profitability, cash flows, net income/(loss), earnings per share, growth rates and other measures of results of operations (such as adjusted EBITDA) and future growth prospects for Tripadvisor's business. Actual results and the timing and outcome of events may differ materially from those expressed or implied in the forward-looking statements for a variety of reasons, including, among others, those discussed in the "Risk Factors" section of our Annual Report on Form 10-K. Except as required by law, we undertake no obligation to update any forward-looking or other statements in this presentation, whether as a result of new information, future events or otherwise. Investors are cautioned not to place undue reliance on forward-looking statements.

Non-GAAP Measures. This presentation also includes discussion of both GAAP and non-GAAP financial measures. Important information regarding Tripadvisor's definitions and use of these measures, as well as reconciliations of the non-GAAP financial measure to the most directly comparable GAAP financial measure are included in the earnings release reporting our fourth quarter and full year 2021 financial results and supplemental financial information, which are available on the Investor Relations section of our website: www.tripadvisor.com, and in the "Non-GAAP Reconciliations" section of this document. These non-GAAP measures are intended to supplement, and are not a substitute for comparable GAAP measures. Investors are urged to consider carefully the comparable GAAP measures and reconciliations.

Industry / Market Data. Industry and market data used in this presentation have been obtained from industry publications and sources as well as from research reports prepared for other purposes. We have not independently verified the data obtained from these sources and cannot assure you of the data's accuracy or completeness.

We are a global travel guidance company

Tripadvisor helps travelers around the world unleash the full potential of every trip



The world's largest travel platform

Large global audience for differentiated travel content ⁽¹⁾



463M avg. monthly unique visitors in 3Q19⁽²⁾

~70% % of users on mobile

1B reviews and opinions

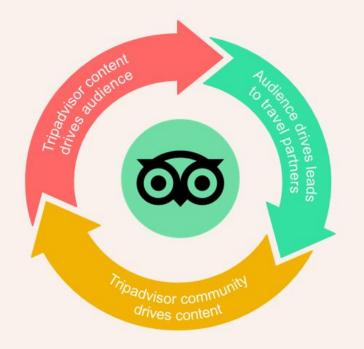


329M candid traveler photos





Tripadvisor's global travel platform



Significant supply footprint across a spectrum of travel products ⁽¹⁾

2.2M Accommodations (3)

1.4M Travel activities and experiences listings

4.1MRestaurant listings



) : (



(1) Tripadvisor internal log files; unless otherwise noted, all numbers as of Q4 2021

2) Tripadvisor internal log files

(3) Includes approximately 1.6M hotels, inns, B&Bs, and specialty lodging, as well as approximately 650,000 rental listings

Significant influence on the global travel market



Annual travel expenditures influenced

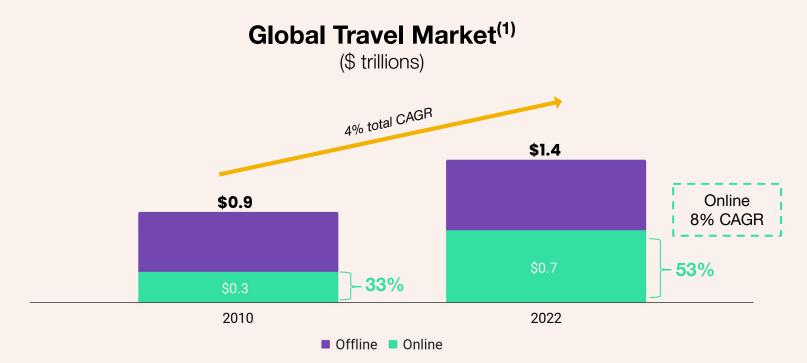
2.2B Vacation nights influenced

433M

Annual trips influenced



Addressing long-term travel market opportunity that is shifting online

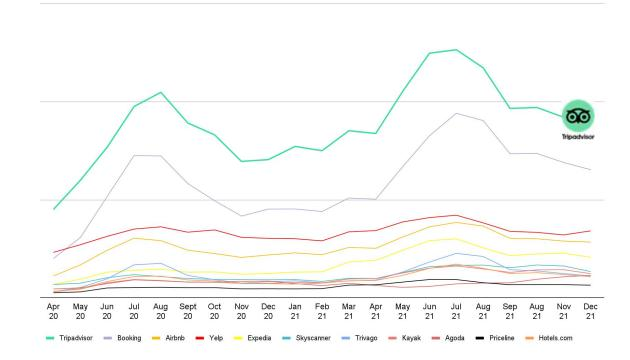


Tripadvisor is the #1 travel site by traffic

With **more traffic** than Booking.com, Airbnb, Yelp, Expedia, Skyscanner, Trivago, Kayak, Agoda, Priceline and Hotels.com

Travel Sites Globally⁽¹⁾

Monthly unique users



Multiple areas of diverse, long-term growth potential





Financial overview

Financial highlights



Significant historical revenue scale and long-term growth potential



Robust financial profile with strong track record of profitability and operating cash flow generation

U	

Attractive historical base of revenue and Adjusted EBITDA⁽¹⁾ from Hotels, Media & Platform



Experiences & Dining has significant growth and margin potential



Operating leverage driven by prudent cost management



Balanced investments aimed at driving sustainable, long-term growth

4Q21: Revenue and adjusted EBITDA driven by seasonality and continued cost management



(1) Consolidated Adjusted EBITDA is a non-GAAP profit measure and is defined as net income (loss) plus: (1) provision (benefit) for income taxes; (2) other income (expense), net; (3) depreciation and amortization; (4) stock-based compensation and other stock-settled obligations; (5) goodwill, intangible asset, and long-lived asset impairments; (6) legal reserves and settlements; (7) restructuring and other related reorganization costs; and (8) non-recurring expenses and income

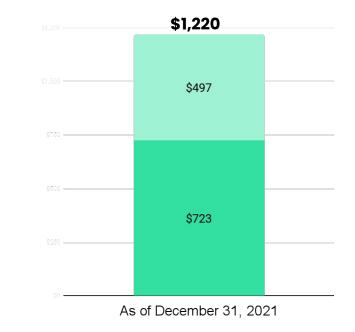
4Q21 Update: \$1.2B of available liquidity

- \$723 million in cash and cash equivalents at 12/31/21
- Positioned for a variety of recovery scenarios

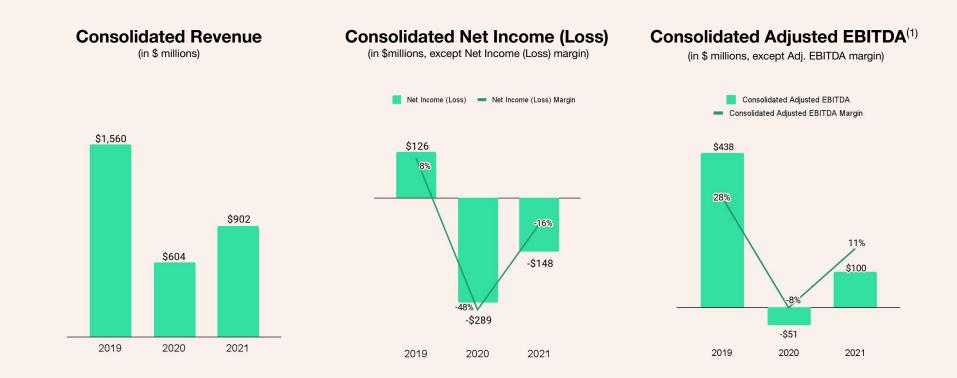
Liquidity position a/o 12/31/21

(\$ millions)

Cash and cash equivalents (C&CE)
Unborrowed Revolver Capacity

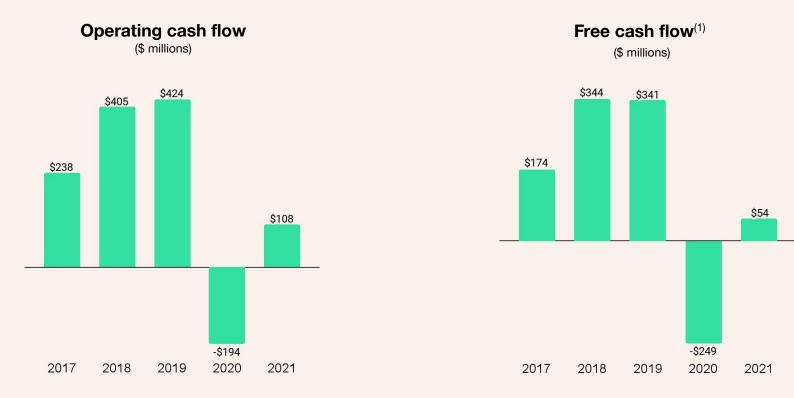


Continuing transition back to pre-pandemic levels

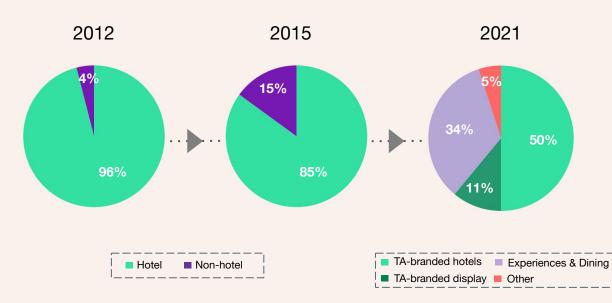


Consolidated Adjusted EBITDA is a non-GAAP profit measure and is defined as net income (loss) plus: (1) provision (benefit) for income taxes; (2) other income (expense), net; (3) depreciation and amortization; (4) stock-based compensation and other stock-settled obligations; (5) goodwill, intangible asset, and long-lived asset impairments; (6) legal reserves and settlements; (7) restructuring and other related reorganization costs; and (8) non-recurring expenses and income; Tripadvisor defines
"Adjusted EBITDA margin" as adjusted EBITDA divided by revenue.

Track record of strong cash flow generation



We have successfully driven a diverse revenue mix, with additional opportunities ahead



- Diversification supported by:
 - Hotel auction
 - Diverse double-digit pre-pandemic growth in emerging offerings:
 - Hotel B2B solutions
 - Display and platform
 - Experiences & Dining
 - Additionally, in 2020, we launched our first direct-to-consumer offerings



Appendix

Non-GAAP Reconciliations

	2017		2019	2020						
(in \$millions)	FY*	FY*	FY*	Q4	FY*	Q1	Q2	Q3	Q4	FY*
Reconciliation from GAAP Net Income (Loss) to Adjusted EBITDA (Non-GAAP):										
GAAP Net Income (Loss)			\$126	(\$73)	(\$289)	(\$80)	(\$40)	\$1	(\$29)	(\$148)
Add: Provision (benefit) for income taxes ⁽¹⁾ Add: Other expense (income), net Add: Restructuring and other related reorganization costs Add: Impairment of goodwill Add: Legal reserves and settlements Add: Stock-based compensation expense Add: Depreciation and amortization ⁽²⁾			68 (7) 1 - 124 126	(31) 12 (1) - - 29 31	(80) 40 41 3 - 109 125	(16) 12 - 29 29	(6) 11 - 32 28	2 13 29 27	(18) 19 - 31 26	(37) 54 - 120 111
Adjusted EBITDA (Non-GAAP) (3)			\$438	(\$33)	(\$51)	(\$26)	\$25	\$72	\$29	\$100
Reconciliation of GAAP Cash Flow from Operating Activities to Non-GAAP Free	Cash Flow:									
Cash flow provided by (used in) operations	\$238	\$405	\$424		(\$194)					\$108
Subtract: Capital expenditures	64	61	83		55					54
Free Cash Flow (Non-GAAP) ⁽⁴⁾	\$174	\$344	\$341		(\$249)					\$54

The Company believes that non-GAAP financial measures provide investors with useful supplemental information about the financial performance of our business, enables comparison of financial results between periods where certain items may vary independent of business performance, and allow for greater transparency with respect to key metrics used by management in operating and analyzing our business.

(1) Includes an estimated income tax expense from the U.S. Tax Cuts and Jobs Act of 2017 (the "2017 Tax Act") of \$73 million during the year ended December 31, 2017, primarily related to a transition tax expense.

(2) Depreciation and amortization. Includes internal use software and website development amortization.

(3) Adjusted EBITDA. A non-GAAP measure which is defined as net income (loss) plus: (1) provision (benefit) for income taxes; (2) other income (expense), net; (3) depreciation and amortization; (4) stock-based compensation and other stock-settled obligations; (5) goodwill, intangible asset, and long-lived asset impairments; (6) legal reserves and settlements; (7) restructuring and other related reorganization costs; and (8) non-recurring expenses and income. These items are excluded from our Adjusted EBITDA measure because these items are non-cash in nature, or because the amount is not driven by core operating results and renders comparisons with prior periods less meaningful.

(4) Free Cash Flow. A non-GAAP measure which is defined as net cash provided by operating activities less capital expenditures, which are purchases of property and equipment, including capitalization of internal-use software development costs. We believe this financial measure can provide useful supplemental information to help investors better understand underlying trends in our business, as it represents the operating cash flow that our operating businesses generate, less capital expenditures but before taking into account other cash movements that are not directly tied to the core operations of our businesses, such as financing activities, foreign exchange or certain investing activities. Free Cash Flow accent the total indicate the total increase or decrease in the cash balance for the period, nor does it represent the residual cash flow for discretionary expenditures. Therefore, it is important to evaluate Free Cash Flow along with the unaudited condensed consolidated statements of cash flows.

* Full-year totals reflect data as reported and may differ from the summation of the quarterly data due to rounding.